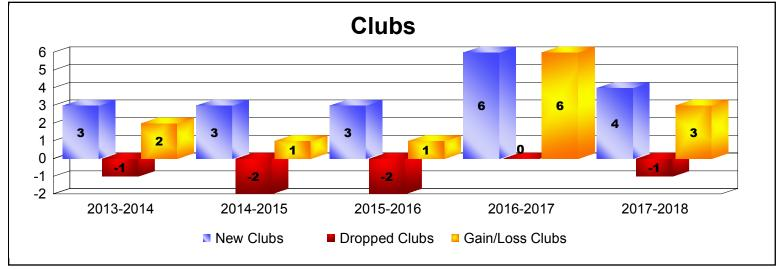
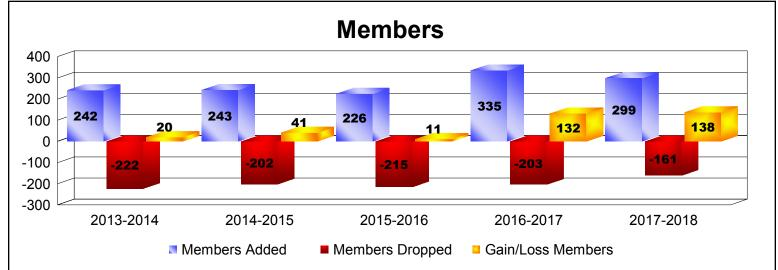
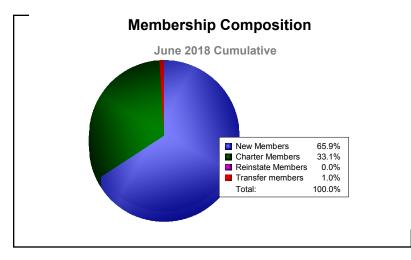
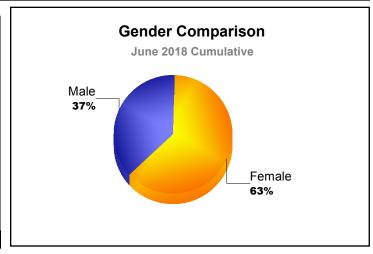
District E 3 As of June 2018 Cumulative

Year	New Clubs	Dropped Clubs	Gain/ Loss Clubs	New Members	Charter Members	Reinstate Members	Transfer Members	Total Member Added	Total Members Dropped	Gain/ Loss Members
2013-2014	3	-1	2	128	94	10	10	242	-222	20
2014-2015	3	-2	1	149	82	7	5	243	-202	41
2015-2016	3	-2	1	148	73	3	2	226	-215	11
2016-2017	6	0	6	178	142	0	15	335	-203	132
2017-2018	4	-1	3	197	99	0	3	299	-161	138
Average	4	-1	3	160	98	4	7	269	-201	68









MBR0065 Page 1 of 1 8/27/2018 9:27:43AM